A Four Unit Cell Periodic Pattern of Quasi-Particle States **Surrounding Vortex Cores in** $Bi_2Sr_2CaCu_2O_{8+\delta}$

J. E. Hoffman, 1 E. W. Hudson, 1,2 * K. M. Lang, 1 V. Madhavan, 1 H. Eisaki, 3† S. Uchida, 3 J. C. Davis 1,2 ‡

Scanning tunneling microscopy is used to image the additional quasi-particle states generated by quantized vortices in the high critical temperature superconductor Bi₂Sr₂CaCu₂O_{8+δ}. They exhibit a copper-oxygen bond-oriented "checkerboard" pattern, with four unit cell ($4a_0$) periodicity and a \sim 30 angstrom decay length. These electronic modulations may be related to the magnetic field-induced, 8a₀ periodic, spin density modulations with decay length of \sim 70 angstroms recently discovered in La_{1.84}Sr_{0.16}CuO₄. The proposed explanation is a spin density wave localized surrounding each vortex core. General theoretical principles predict that, in the cuprates, a localized spin modulation of wavelength λ should be associated with a corresponding electronic modulation of wavelength $\lambda/2$, in good agreement with our observations.

Theory indicates that the electronic structure of the cuprates is susceptible to transitions into a variety of ordered states (1-10). Experimentally, antiferromagnetism (AF) and high-temperature superconductivity (HTSC) occupy well-known regions of the phase diagram, but, outside these regions, several unidentified ordered states exist. For example, at low hole densities and above the superconducting transition temperature, the unidentified "pseudogap" state exhibits gapped electronic excitations (11). Other unidentified ordered states, both insulating (12) and conducting (13), exist in magnetic fields sufficient to quench superconductivity. Categorization of the cuprate electronic ordered states and clarification of their relationship to HTSC are among the key challenges in condensed matter physics

forts focused on the quantized vortex in a Bardeen-Cooper-Schrieffer (BCS) superconductor with $d_{x^2-v^2}$ symmetry (14–18). These models included predictions that, because of the gap

today. Because the suppression of superconductivity inside a vortex core can allow one of the alternative ordered states (1-10) to appear there, the electronic structure of HTSC vortices has attracted wide attention. Initially, theoretical efnodes, the local density of electronic states (LDOS) inside the core is strongly peaked at the Fermi level. This peak, which would appear in tunneling studies as a zero bias conductance peak (ZBCP), should display a four-fold symmetric "star shape" oriented toward the gap nodes and decaying as a power law with

Scanning tunneling microscopy (STM) studies of HTSC vortices have revealed a very different electronic structure from that predicted by the pure d-wave BCS models. Vortices in YBa₂Cu₃O₇ (YBCO) lack ZBCPs but exhibit additional quasi-particle states at ±5.5 meV (19), whereas those in $Bi_2Sr_2CaCu_2O_{8+\delta}$ (Bi-2212) also lack ZBCPs (20). More recently, the additional quasi-particle states at Bi-2212 vortices were discovered at energies near ±7 meV (21). Thus, a common phenomenology for lowenergy quasi-particles associated with vortices is becoming apparent. Its features include (i) the absence of ZBCPs, (ii) a radius for the actual vortex core (where the coherence peaks are absent) of ~ 10 Å (21), (iii) low-energy quasiparticle states at ± 5.5 meV (YBCO) and ± 7 meV (Bi-2212), (iv) a radius of up to \sim 75 Å within which these states are detected (21), and (v) the absence of a four-fold symmetric starshaped LDOS.

Because d-wave BCS models do not explain this phenomenology, new theoretical approaches have been developed. Zhang (5) and Arovas et al. (22) first focused attention on magnetic phenomena associated with HTSC vortices with proposals that a magnetic field induces antiferromagnetic order localized by the core. More generally, new theories describe vortex-induced electronic and magnetic phenomena when the anticipated effects of strong correlations and

strong antiferromagnetic spin fluctuations are included (22-26). Common elements of their predictions include the following: (i) the proximity of a phase transition into a magnetic ordered state can be revealed when the superconductivity is weakened by the influence of a vortex (22–26), (ii) the resulting magnetic order, either spin (22, 23, 25) or orbital (24, 26), will coexist with superconductivity in some region near the core, and (iii) this localized magnetic order will generate associated spatial modulations in the quasi-particle density of states (23-26). Given the relevance of such predictions to the identification of alternative ordered states, determination of the magnetic and electronic structure of the HTSC vortex is an urgent priority.

Information on the magnetic structure of HTSC vortices has recently become available from neutron scattering and nuclear magnetic resonance (NMR) studies. Near optimum doping, some cuprates show strong inelastic neutron scattering (INS) peaks at the four k-space points $(1/2 \pm \delta, 1/2)$ and $(1/2, 1/2 \pm \delta)$, where $\delta \sim 1/8$ and k-space distances are measured in units of $2\pi/a_0$. This demonstrates the existence, in real space, of fluctuating magnetization density with spatial periodicity of $8a_0$ oriented along the Cu-O bond directions, in the superconducting phase. The first evidence for field-induced magnetic order in the cuprates came from INS experiments on La_{1.84}Sr_{0.16}CuO₄ by Lake et al. (27). When $La_{1.84}Sr_{0.16}CuO_4$ is cooled into the superconducting state, the scattering intensity at these characteristic k-space locations disappears at energies below ~7 meV, opening up a "spin gap." Application of a 7.5 T magnetic field below 10 K causes the scattering intensity to reappear with strength almost equal to that in the normal state. These field-induced spin fluctuations have a spatial periodicity of $8a_0$ and wave vector pointing along the Cu-O bond direction. Their magnetic coherence length $L_{\rm M}$ is at least $20a_0$, although the vortex-core diameter is only $\sim 5a_0$. More recently, studies by Khaykovich et al. (28) on a related material, $La_2CuO_{4+\nu}$, found field-induced enhancement of elastic neutron scattering (ENS) intensity at these same incommensurate k-space locations, but with $L_{\rm M} >$ $100a_0$. Thus, field-induced static AF order with $8a_0$ periodicity exists in this material. Finally, NMR studies by Mitrović et al. (29) explored the spatial distribution of magnetic fluctuations near the core. NMR is used because $1/T_1$, the inverse spin-lattice relaxation time, is a measure of spin fluctuations, and the Larmor frequency of the probe nucleus is a measure of their locations relative to the vortex center. In YBCO at B = 13 T, the $1/T_1$ of ¹⁷O rises rapidly as the core is approached and then diminishes inside the core. These experiments are all consistent with vortex-induced spin fluctuations occurring outside the core.

Theoretical attention was first focused on the regions outside the core by a phenomenological

¹Department of Physics, University of California, Berkeley, CA 94720-7300, USA. ²Materials Sciences Division, Lawrence Berkeley National Laboratory. Berkeley, CA 94720, USA. 3Department of Superconductivity, University of Tokyo, Tokyo 113-8656, Japan.

^{*}Present address: Department of Physics, Massachusetts Institute of Technology, Cambridge, MA 02139-4307. USA.

[†]Present address: Department of Applied Physics, Stanford University, Stanford, CA 94305-4060, USA. ‡To whom correspondence should be addressed. Email: jcdavis@socrates.berkeley.edu

model that proposed that the circulating supercurrents weaken the superconducting order parameter and allow the local appearance of a coexisting spin density wave (SDW) and HTSC phase (23) surrounding the core. In a more recent model, which is an extension of (5) and (22), the effective mass associated with spin fluctuations results in an AF localization length that might be substantially greater than the core radius (30). An associated appearance of charge density wave order was also predicted (31) whose effects on the HTSC quasi-particles should be detectable in the regions surrounding the vortex core (23).

To test these ideas, we apply our recently developed techniques of low-energy quasi-particle imaging at HTSC vortices (21). We choose to study Bi-2212, because YBCO and LSCO have proven nonideal for spectroscopic studies because their cleaved surfaces often exhibit nonsuperconducting spectra. Our "as-grown" Bi-2212 crystals are generated by the floating zone method, are slightly overdoped with T_c = 89 K, and contain 0.5% of Ni impurity atoms. They are cleaved (at the BiO plane) in cryogenic ultrahigh vacuum below 30 K and immediately inserted into the STM head. Figure 1A shows a topographic image of the 560 Å square area where all the STM measurements reported here were carried out. The atomic resolution and the supermodulation (with wavelength \sim 26 Å oriented at 45 $^{\circ}$ to the Cu-O bond directions) are evident throughout.

To study effects of the magnetic field B on the superconducting electronic structure, we first acquire zero-field maps of the differential tunneling conductance (G = dI/dV) measured at all locations (x, y) in the field of view (FOV) of Fig. 1A. Because LDOS(E = eV) $\propto G(V)$, where V is the sample bias voltage, this results in a two-dimensional map of the local density of states LDOS(E, x, y, B = 0). We acquire these LDOS maps at energies ranging from -12 meV to +12 meV in 1-meV increments. The B field is then ramped to its target value, and, after any drift has stabilized, we remeasure the topograph with the same resolution. The FOV where the high-field LDOS measurements are to be made is then matched to that in Fig. 1A within 1 Å ($\sim 0.25a_0$) by comparing characteristic topographic/spectroscopic features. Finally, we acquire the high-field LDOS maps, LDOS(E, x, y, B), at the same series of energies as the zero-field case.

To focus preferentially on *B* field effects, we define a type of two-dimensional map:

$$S_{E_1}^{E_2}(x, y, B) = \sum_{E_1}^{E_2} [LDOS(E, x, y, B)]$$

$$- LDOS(E, x, y, 0)]dE$$
 (1)


which represents the integral of all additional spectral density induced by the B field between the energies E_1 and E_2 at each location


(x, y). We use this technique of combined electronic background subtraction and energy integration to enhance the signal-to-noise ratio of the vortex-induced states. In Bi-2212, these states are broadly distributed in energy around ± 7 meV (21), so $S_{\pm 1}^{\pm 1}(x, y, B)$ effectively maps the additional spectral strength under their peaks.

Figure 1B is an image of $S_1^{12}(x, y, 5)$ measured in the FOV of Fig. 1A. The locations of seven vortices are evident as the darker regions of dimension ~ 100 Å. Each vortex displays a spatial structure in the integrated LDOS consisting of a checkerboard pattern oriented along Cu-O bonds. We have observed spatial structure with the same periodicity and orientation, in the vortex-induced LDOS on multiple samples and at fields ranging from 2 to 7 T. In all 35 vortices studied in detail, this spatial and energetic structure exists, but the checkerboard is more clearly resolved by the positive-bias peak.

We show the power spectrum from the Fourier two-dimensional transform $S_1^{12}(x, y, 5), PS[S_1^{12}(x, y, 5)] = \{FT[S_1^{12}(x, y, 5)]\}^2,$ in Fig. 2A and a labeled schematic of these results in Fig. 2B. In these k-space images, the atomic periodicity is detected at the points labeled by A, which by definition are at $(0,\pm 1)$ and $(\pm 1,0)$. The harmonics of the supermodulation are identified by the symbols B₁ and B₂. These features (A, B₁, and B₂) are observed in the Fourier transforms of all LDOS maps, independent of magnetic field, and they remain as a small background signal in $PS[S_1^{12}(x, y, 5)]$ because the zerofield and high-field LDOS images can only be matched to within 1 Å before subtraction. Most importantly, $PS[S_1^{12}(x, y, 5)]$ reveals new peaks at the four k-space points, which correspond to the spatial structure of the vortex-induced quasi-particle states. We label their locations C. No similar peaks in the spectral weight exist at these points in the two-dimensional Fourier transform of these zero-field LDOS maps.

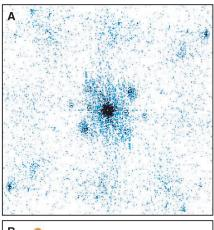
To quantify these results, we fit a Lorentzian to $PS[S_1^{12}(x, y, 5)]$ at each of the four points labeled C in Fig. 2B. We find that they occur at k-space radius 0.062 Å⁻¹ with width $\sigma = 0.011 \pm 0.002 \text{ Å}^{-1}$. Figure 2C shows the value of $PS[S_1^{12}(x, y, 5)]$ measured along the dashed line in Fig. 2B. The central peak associated with long-wavelength structure, the peak associated with the atoms, and the peak due to the vortex-induced quasi-particle states are all evident. The vortex-induced states identified by this means occur at ($\pm 1/4$, 0) and $(0, \pm 1/4)$ to within the accuracy of the measurement. Equivalently, the checkerboard pattern evident in the LDOS has spatial periodicity $4a_0$ oriented along the Cu-O bonds. Furthermore, the width σ of the Lorentzian yields a spatial correlation length for these LDOS oscillations of $L = (1/\pi\sigma) \approx 30 \pm 5$ Å (or $L \approx 7.8 \pm 1.3a_0$). This is substantially greater than the measured (21) core radius. It is also evident in Figs. 1B and 2A that the LDOS oscillations have stronger spectral weight in one Cu-O direction than in the

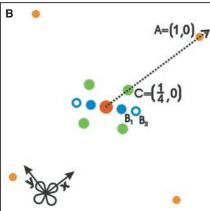




Aq 0

Fig. 1. Topographic and spectroscopic images of the same area of a Bi-2212 surface. (A) A topographic image of the 560 Å field of view (FOV) in which the vortex studies were carried out. The supermodulation can be seen clearly along with some effects of electronic inhomogeneity. The Cu-O-Cu bonds are oriented at 45° to the supermodulation. Atomic resolution is evident throughout, and the inset shows a 140 Å square FOV at ×2 magnification to make this easier to see. The mean Bi-Bi distance apparent here is $a_0 = 3.83 \text{ Å}$ and is identical to the mean Cu-Cu distance in the CuO plane \sim 5 Å below. (B) A map of $S_1^{12}(x, y, 5)$ showing the additional LDOS induced by the seven vortices. Each vortex is apparent as a checkerboard at 45° to the page orientation. Not all are identical, most likely because of the effects of electronic inhomogeneity. The units of $S_1^{12}(x, y, 5)$ are picoamps because it represents $\Sigma dl/dV \cdot \Delta V$. In this energy range, the maximum integrated LDOS at a vortex is ~3 pA, as compared with the zero field integrated LDOS of ~1 pA. The latter is subtracted from the former to give a maximum contrast of \sim 2 pA. We also note that the integrated differential conductance between 0 and -200 meV is 200 pA because all measurements reported in this paper were obtained at a junction resistance of 1 gigaohm set at a bias voltage of -200 mV.





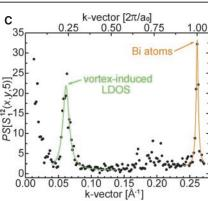


Fig. 2. Fourier transform analysis of vortex-induced LDOS. (A) $PS[S_1^{12}(x, y, 5)]$, the twodimensional power spectrum of the $S_1^{12}(5, x)$ y) map shown in Fig. 1B. The four points near the edges of the figure are the k-space locations of the square Bi lattice. The vortex effects surround the $\mathbf{k} = 0$ point at the center of the figure. (B) A schematic of the $PS[S_1^{12}(x,$ y, 5)] shown in (A). Distances are measured in units of $2\pi/a_0$. Peaks due to the atoms at $(0,\pm 1)$ and $(\pm 1,0)$ are labeled A. Peaks due to the supermodulation are observed at B₁ and B_a. The four peaks at C occur only in a magnetic field and represent the vortex-induced effects at k-space locations $(0,\pm 1/4)$ and $(\pm 1/4,0)$. (C) A trace of $PS[S_1^{12}(x,y,5)]$ along the dashed line in (B). The strength of the peak due to vortexinduced states is demonstrated, as is its location in the k-space unit cell relative to the atomic locations. The spectrum along the line toward (0,1) is equivalent, but there is less spectral weight in the peak in $PS[S_1^{12}(x, y, 5)]$ at (0,1/4).

other. The ratio of amplitudes of $PS[S_1^{12}(x, y, 5)]$ between $(\pm 1/4, 0)$ and $(0, \pm 1/4)$ is about 3. How might these observations relate to

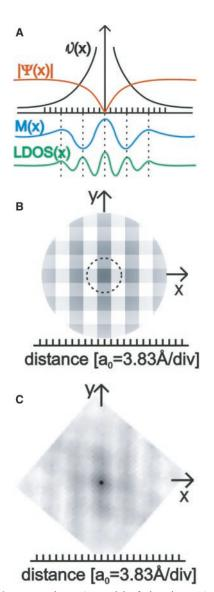


Fig. 3. A schematic model of the electronic/ magnetic structure of the HTSC vortex core. (A) Superfluid velocity v(x) rises and the HTSC order parameter $|\Psi(x)|$ falls as the core is approached. The periodicity of the spin density modulation deduced from (27) is shown schematically as M(x). The anticipated periodicity of the LDOS modulation due to such an M(x) is shown schematically as LDOS(x). (B) A schematic of the two-dimensional checkerboard of LDOS modulations that would exist at a circularly symmetric vortex core with an $8a_0$ spin modulation as modeled in (A). The dashed line shows the location of the \sim 5 a_0 diameter vortex core. The dark regions represent higher intensity low-energy LDOS due to the presence of a vortex. They are $2a_0$ wide and separated by $4a_0$. (C) The two-dimensional autocorrelation of a region of $S_1^{12}(x, y, 5)$ that contains one vortex. Its dimensions are scaled to match the scale of (A), and it is rotated relative to Fig. 1 so that the Cu-O bond directions are here horizontal and vertical.

the spin structure (27-29) of the HTSC vortex? The original suggestion of an AF insulating region inside the core (5, 22) cannot be tested directly by our techniques, although the Fermi-level LDOS measured there is low (20, 21). A more recent proposal is that when the HTSC order parameter near a vortex is weakened by circulating superflow, a coexisting SDW+HTSC phase appears resulting in a local magnetic state $\mathbf{M}(r)$ surrounding the core (23). A second proposal is that the periodicity, orientation, and spatial extent of the vortex-induced M(r) are determined by the dispersion and wave vector of the preexisting zero-field AF fluctuations (30). In both cases, the $8a_0$ spatial periodicity of $\mathbf{M}(r)$ is not fully understood but is consistent with models of evolution of coupled spin and charge modulations in a doped antiferromagnetic Mott insulator (8, 32). A final possibility is that $8a_0$ periodic "stripes" (2, 3, 6, 7) are localized surrounding the core but that two orthogonal configurations are apparent in the STM images because of fluctuations in a nematic stripe phase (33, 34) or because of bilayer effects. Of central relevance to the results reported here is the fact that, in all of these models, the magnetic state bound to the vortex has $8a_0$ periodicity and is oriented parallel to both the Cu-O directions.

Figure 3A shows a schematic of the superflow field and the magnetization $\mathbf{M}(r)$ localized at the vortex. Almost all microscopic models predict that magnetic order localized near a vortex will create characteristic perturbations to the quasi-particle LDOS (23–26, 31). In addition, general principles about coupled chargeand spin-density-wave order parameters (2, 3, 6-8, 32) indicate that spatial variations in $\mathbf{M}(r)$ must have double the wavelength of any associated variations in the LDOS(r). Thus, the perturbations to the LDOS(r) near a vortex should have $4a_0$ periodicity and the same orientation and spatial extent as M(r), as represented schematically in Fig. 3A. In an LDOS image, this would become apparent as a checkerboard pattern (Fig. 3B). In Fig. 3C, we show the autocorrelation of a region of Fig. 1B that contains one vortex, to display the spatial structure of the Bi-2212 vortexinduced LDOS. It is in good agreement with the quasi-particle response described by Fig. 3, A and B. Therefore, assuming equivalent vortex phenomena in LSCO, YBCO, and Bi-2212, the combined results from INS, ENS, NMR, and STM lead to an internally consistent picture for the electronic and magnetic structure of the HTSC vortex.

Independent of models of the vortex structure, the data reported here are important for several reasons. First, the $4a_0$ periodicity and register to the Cu–O bond directions of the vortex-induced LDOS are likely signatures of strong electronic correlations in the underlying lattice. Such a $4a_0$ periodicity in the electronic

REPORTS

structure is a frequent prediction of coupled spin-charge order theories for the cuprates (2, 3, 6-8, 32-34) but has not been previously observed in the quasi-particle spectrum of any HTSC system. Second, some degree of one-dimensionality is evident in these incommensurate LDOS modulations because one Cu-O direction has stronger spectral intensity than the other. Finally, the vortex-induced LDOS is detected by STM at least 50 Å away from the core. This means that, at only 5 T, \sim 25% of the sample is under the influence of whatever phenomenon generates the checkerboard of LDOS modulations, even though the vortex cores themselves make up only \sim 2% of its area.

References and Notes

- 1. I. Affleck, J. B. Marston, Phys. Rev. B 37, 3774 (1988).
- 2. J. Zaanen, O. Gunnarsson, *Phys. Rev. B* **40**, 7391 (1989).
- 3. U. Löw et al., Phys. Rev. Lett. 72, 1918 (1994).
- 4. X.-G. Wen, P. A. Lee, Phys. Rev. Lett. 76, 503 (1996).
- 5. S.-C. Zhang, Science 275, 1089 (1997).

- 6. O. Zachar et al., Phys. Rev. B 57, 1422 (1998).
- V. J. Emery, S. A. Kivelson, J. M. Tranquada, *Proc. Natl. Acad. Sci. U.S.A.* 96, 8814 (1999).
- 8. M. Vojta, S. Sachdev, *Phys. Rev. Lett.* **83**, 3916 (1999).
- 9. C. M. Varma, Phys. Rev. B 61, R3804 (2000).
- 10. S. Chakravarty et al., Phys. Rev. B 63, 094503 (2001).
- 11. J. L. Tallon, J. W. Loram, Physica C 349, 53 (2001).
- 12. Y. Ando et al., Phys. Rev. Lett. 75, 4662 (1995).
- 13. G. S. Boebinger *et al.*, *Phys. Rev. Lett.* **77**, 5417 (1996).
- 14. G. E. Volovik, JETP Lett. 58, 469 (1993).
- 15. P. I. Soininen et al., Phys. Rev. B 50, 13883 (1994).
- Y. Wang, A. H. MacDonald, *Phys. Rev. B* 52, R3876 (1995).
- 17. M. Ichioka et al., Phys. Rev. B 53, 15316 (1996).
- M. Franz, Z. Tešanović, *Phys. Rev. Lett.* **80**, 4763 (1998).
- Maggio-Aprile et al., Phys. Rev. Lett. 75, 2754 (1995)
- 20. Ch. Renner et al., Phys. Rev. Lett. 80, 3606 (1998).
- 21. S. H. Pan et al., Phys. Rev. Lett. 85, 1536 (2000).
- 22. D. P. Arovas et al., Phys. Rev. Lett. 79, 2871 (1997).
- 23. E. Demler et al., Phys. Rev. Lett. 87, 067202 (2001).
- J.-i. Kishine et al., Phys. Rev. Lett. 86, 5365 (2001).
 J.-X. Zhu, C. S. Ting, Phys. Rev. Lett. 87, 147002 (2001).
- 26. Q.-H. Wang et al., Phys. Rev. Lett. 87, 167004(2001).

- 27. B. Lake et al., Science 291, 1759 (2001).
- 28. B. Khaykovich *et al.*, preprint available at xxx.lanl. gov/abs/cond-mat/0112505.
- 29. V. F. Mitrović et al., Nature 413, 501 (2001).
- 30. J.-P. Hu, S.-C. Zhang, J. Phys. Chem. Solids, in press.
- 31. K. Park, S. Sachdev, *Phys. Rev. B* **64**, 184510 (2001).
- S. R. White, D. J. Scalapino, *Phys. Rev. Lett.* **80**, 1272 (1998).
- S. A. Kivelson, E. Fradkin, V. J. Emery, *Nature* 393, 550 (1998).
- 34. J. Zaanen, Nature 404, 714 (2000).
- 35. We acknowledge and thank S. Sachdev, S. Kivelson, D.-H. Lee, E. Demler, S.-C. Zhang, J. Sethna, G. Aeppli, J. Orenstein, W. Halperin, and S. H. Pan for helpful conversations and communications. This work was funded by the Office of Naval Research, the Materials Sciences Division of Lawrence Berkeley National Laboratory, the CULAR Program of Los Alamos National Laboratory, as well as a Grant-in-Aids for Scientific Research, a COE Grant from the Ministry of Education, and an International Joint Research Grant from the New Energy and Industrial Technology Organization in Japan, J.E.H. acknowledges support by a Hertz Fellowship, K.M.L. by an IBM Fellowship, and J.C.D. by a Miller Professorship.
 - 9 October 2001; accepted 10 December 2001

Systematic Design of Pore Size and Functionality in Isoreticular MOFs and Their Application in Methane Storage

Mohamed Eddaoudi, ¹ Jaheon Kim, ¹ Nathaniel Rosi, ¹ David Vodak, ¹ Joseph Wachter, ¹ Michael O'Keeffe, ² Omar M. Yaghi ^{1*}

A strategy based on reticulating metal ions and organic carboxylate links into extended networks has been advanced to a point that allowed the design of porous structures in which pore size and functionality could be varied systematically. Metal-organic framework (MOF-5), a prototype of a new class of porous materials and one that is constructed from octahedral Zn-O-C clusters and benzene links, was used to demonstrate that its three-dimensional porous system can be functionalized with the organic groups -Br, -NH2, -OC3H7, $-OC_5H_{11}$, $-C_2H_4$, and $-C_4H_4$ and that its pore size can be expanded with the long molecular struts biphenyl, tetrahydropyrene, pyrene, and terphenyl. We synthesized an isoreticular series (one that has the same framework topology) of 16 highly crystalline materials whose open space represented up to 91.1% of the crystal volume, as well as homogeneous periodic pores that can be incrementally varied from 3.8 to 28.8 angstroms. One member of this series exhibited a high capacity for methane storage (240 cubic centimeters at standard temperature and pressure per gram at 36 atmospheres and ambient temperature), and others the lowest densities (0.41 to 0.21 gram per cubic centimeter) for a crystalline material at room temperature.

An outstanding challenge in the synthesis of crystalline solid state materials is to alter chemical composition, functionality, and molecular dimensions systematically, that is, without changing the underlying topology (*I*, 2). The insolubility of extended solids necessitates that their assembly be accomplished in a single step (*3*). Thus, in order to design a target extended structure with the same pre-

cision practiced in organic synthesis, (i) the starting building blocks should have the relevant attributes necessary to assemble the skeleton of the desired structure, (ii) the synthesis must be adaptable to the use of derivatives of those building blocks to produce structures with the same skeleton but different functionalities and dimensions, and (iii) the products should be highly crystalline to

facilitate their characterization by x-ray diffraction (XRD) techniques.

We and others have pursued the assembly of extended structures of metal-organic frameworks (MOFs) from molecular building blocks (4-9). In MOF-5, octahedral Zn-O-C clusters are linked by benzene struts to reticulate a primitive cubic structure (Fig. 1, 1) (9) and produce an exceptionally rigid and highly porous structure. Here we report the systematic design and construction of a series of frameworks that have structures based on the skeleton of MOF-5, wherein the pore functionality and size have been varied without changing the original cubic topology. Several members of this series have pore sizes in the mesoporous range (>20 Å) as well as the lowest crystal density of any material reported to date. One of these compounds, isoreticular MOF-6 (IRMOF-6), has the highest methane storage capacity measured thus far.

The design of an IRMOF (10) series based on MOF-5 was initiated by determining the reaction conditions necessary to produce the octahedral cluster with a ditopic linear carboxylate link in situ. In this context, the original low-yielding synthesis of MOF-5 was re-examined and developed into a high-yielding preparation: An N,N'-diethylformamide (DEF) solution mixture of Zn(NO₃)₂·4H₂O and the acid form of 1,4-benzenedicarboxylate (BDC) are heated (85° to 105°C) in a closed vessel to give crystalline MOF-5, Zn₄O(R₁-BDC)₃ (where

¹Materials Design and Discovery Group, Department of Chemistry, University of Michigan, Ann Arbor, MI 48109, USA. ²Materials Design and Discovery Group, Department of Chemistry, Arizona State University, Tempe, AZ 85287, USA.

^{*}To whom correspondence should be addressed. E-mail: oyaghi@umich.edu